





WE'VE GOT YOU COVERED

From the pavement to the dirt, we have your truck covered in style and utility. Distinct features and adherence to your truck's size and performance, we stay true to both form and function.

Whether on the road or off, ride in style with A.R.E. truck caps and accessories. Customize your truck with a quality built cap designed to last the life of your truck.





Hidden Hinge System

Integrated Palm Handle

Gray Carpet Interior



4 www.4are.com

CX ClassicTM

Functional and Stylish

- Quality A.R.E. construction
- Three side window options include insect screens
- Third brake light for safety

SPECIFICATIONS

Walk-In Door

Fiberglass Finish Interior

23"

20"

- Axalta automotive paint
- Limited lifetime warranty on paint and structure

Consumers Digest rated

36"

33.5"

as a Best Buy!

175 lbs.

130 lbs.

62 lbs.

• As low as \$27 a month built into your truck loan (Based on a 5-year loan at 8% interest)

• Choose from many window and door options • Traditional cab high styling

Value pricing

V Classic[™]

The Value Leader

• Limited lifetime warranty on paint

• As low as \$23 a month built

and structure

Axalta automotive paint

into your truck loan (Based on a 5-year loan at 8% interest)

SPECIFICATIONS	Maximum Height from Baserail	Minimum Rear Door Clearance	Approximate Gross Weight			
Full and Mid Size	23"	36"	175 lbs.			
	20"	22 E"	120 11-			



Single T-Lock Heavy-Duty Rear Door



Half-Slider Windows

Continuous Hinge System



Single T-Lock Heavy-Duty Rear Door

Continuous Hinge System

@areaccessories 7

OVERLANDTM

A Tougher, More Rugged Look

- Two-tone off road design features a spray-on protective coating which increases strength in high stress areas
- Heavy duty rear door
- Half-slider side windows

- · Painted to match
- Limited lifetime warranty
- Axalta automotive paint
- As low as \$33 a month built into your truck loan (Based on a 5-year loan at 8% interest)

180 lbs.

135 lbs.

ClassicTM


In a Class of Its Own

- Quality A.R.E. construction
- Mid-rise styling offers additional headroom
- Three side window options with insect screens
- Third brake light for safety
- Axalta automotive paint

- The walk-in door option offers easy access
- Limited lifetime warranty on paint and structure
- As low as \$36 a month built into your truck loan (Based on a 5-year loan at 8% interest)







der



ptional SV Screen Vent Window Package



Front Vista Glass (Not a Skylight)

_



Optional Outdoorsman Windoor Package



Spray-On Protective Coating Increase Strength in High Stress Areas

 Full and Mid Size
 23"
 36"

 Mini
 20"
 33.5"

Shown with optional Yakima® JetStream roof rack and standard half-slider windows

TW ClassicTM

Aerodynamic Design

- Quality A.R.E. construction
- Classic wedge design

SPECIFICATIONS

- Axalta automotive paint
- Many window and door options
- Limited lifetime warranty on paint and structure

Aerodynamic design helps improve fuel economy


195 lbs.

155 lbs.

45"

39"

 As low as \$31 a month built into your truck loan (Based on a 5-year loan at 8% interest)



The new 3 Rival™ LED 12-Volt Light lighting option that replaces the incandescent 12-Volt light.



4' Center Rope Light - fiberglass truck cap with fabric



Side Windoor Rope Lights are automatically activated when the door opens!



4' Center Rope Light - fiberglass truck cap without fabric interior liner.



Double the effect with two 4 foot LED rope lights!



New - Toolbox Rope Lighting option. The light turns on/off when the door opens/closes.



31"

28.5"



Half-Slider Window



Outdoorsman Windoor (vented)

RIVALTM LED **Interior Lighting Options Turn the Lights On** Wired into truck's existing • Uses less energy and creates less heat than incandescent electrical system Far brighter than incandescent Rated for 100,000 hours vs. Optional Prop Switch turns your lights on/off when you open/close your door • Rated for 100,000 hours vs. 25,000 hours for incandescent



FEATURES & ADDITIONAL OPTIONS






















√= S	tandard Features •= Optional Features	z	сх	MX	v	TW	OVERLAND	√= S	tandard Features •=0	Optional Features	Z	СX	мх	v	TW	OVERLAND
A	Side Toolbox		•	•	•				Double T-Lock Heavy-I	Duty Rear Door		•	•	•	•	•
В	Tilt-Down Front Window	•	•	•	•	•	•		Rival™ LED Light Bar Full Fiberglass Walk-In Door				•			
	Front Picture Window	1	1	✓	1	1	✓					•	•			
	Sliding Front Window	•	•	•	•	•	•		Patented Palm Handle		1					
	Compression Front Boot*	•	•	•	•	•	•	I	AluRack® Commercial Roof Rack		•	•	•	•		•
	Front Vista Glass (not a skylight)			✓				J	ErgoRack® Commercial Roof Rack		•	•	•	•		•
	Half-Slider Side Window		•	•	1	✓	✓	K	Rod Pod 8'4" Fishing R	od Holder Tubes	•	•	•	•		•
C	F2 Mitered Half-Slider Side Window	•	✓	✓				L	Remote Keyless Entry		•					
D	SV Screen Vent Side Window	1	•	0					Rival™ LED Dome Ligh	nt (battery)	0	•	•	0	0	•
	Dark Tint Side Windoor (All Glass)		•	•	•	•	•		12-Volt Rival™ LED Do	ome Light	•	•	•	•	•	•
E	Pet Screen		•	0	•	•	•		4' Rival™ LED Rope Lig	ght Option	0	•	•	•	•	•
F	Outdoorsman Windoor (Vented)		•	•	•	•	•	M	Yakima® CoreBar Roof Rack (Steel)		•	•	•	•		•
G	Privacy Windoor (Aluminum Paneled)		•	•	•	•	•	N	Yakima® JetStream Roo	of Rack (Aluminum)	•	•	•	•		•
н	Privacy Windoor (Aluminum Paneled)			•	•			0	• Kargo Master Roof Rack			Does not work with some truck and truck cap models. Consult your A.R.E. Dealer.				
	with Folding T-Handle and BOLT lock							P	12-Volt Power Strip		0	•	•	•	•	•
	Rear Privacy Door (Aluminum Paneled)		•	•	•	•	•	Q	Interior Clothes Rod		•	•	•	•	•	•
	Rear Privacy Door (Aluminum Paneled)								Fabric Headliner		1	•	•	•	•	•
	with Folding T-Handle and BOLT lock		•	•	•	•	•	R	Fishing Rod Holder		•	•	•	•		•
	Single T-Lock Heavy-Duty Rear Door		✓	✓	1	1	✓		OTR Option		•	•	•	•	•	

Note: not all options are available for all trucks. A.R.E. maintains the right to add, delete, or change suppliers and/or designs of options when necessary to maintain or improve the overall quality without written notice. *Cannot guarantee watertight seal

OTR Spray-on Full Protective Coating **Off The Road Protection**



Spray-on protective coating increases strength in high stress areas.

RIVAL™ LED Interior Lighting Options Turn the Lights On

- Wired into truck's existing electrical system
- Far brighter than incandescent
- Rated for 100.000 hours vs. 25,000 hours for incandescent
- Uses less energy and creates less heat than incandescent





• Optional Prop Switch turns your lights on/off when you open/close your door







BLUE BOOK VALUE

Do truck caps raise the resale value of trucks?

YES THEY DO!

Here are numbers we crunched on the **Kelley Blue Book** website: A two-year-old full-size truck, 25,000 miles, excellent condition:

Without Cap With Cap

\$15,910 private party \$15,505 private party \$13,725 trade-in \$14,025 trade-in

So in this case. a truck cap added about \$265–\$305 value to the res



FUEL ECONOMY

Do truck caps affect the fuel economy of trucks?*

YES THEY DO!

If the cost of gas was \$3.75 per gallon... and if your truck averaged 15 MPG... and if monthly you drove 1,200 miles.

A 10% gas mileage savings would yield the following:

Your estimated gas mileage increase will be 1.50 MPG, making your new estimated fuel economy 16.50 MPG. Your estimated dollar savings are:

Monthly.....\$ 27.27 5 Years......\$ 1.636.20 Annually......\$ 327.24 10 Years......\$ 3,272.40

3 Years.....\$ 981.72

*Information is based on a study conducted by Western New England College of Mechanical Engineering.

OUR PROMISE TO YOU

A.R.E. warrants to the original purchaser that all fiberglass caps will be structurally free from defects in material and workmanship for as long as you own it. The painted finish of your fiberglass cap is covered under warranty against defects in workmanship and abnormal fading for as long as you own the product.

See your A.R.E. dealer for the complete warranty statement.

@areaccessories 13 12 www.4are.com

ACCESSORIES





Increase your storage with the optional cargo rack



Convert your CargoGlide into a worktop with the optional stabilizing legs

CE CARGOGLIDE

Say goodbye to the aggravation of a normal truck bed. With a CargoGlide® bed slide, you can stop crawling into the back of your truck or van every time you need to reach your gear. So stop scuffing your knees and breaking your back! Install a CargoGlide in your truck and get your gear and materials out where you need them!

CargoGlide offers models that hold 1,000 lbs., 1,500 lbs., or even 2,200 lbs. Their full extension models slide out of the bed 100%, so you can eliminate the risk of injury for you and your employees.

Combined with an A.R.E. Truck Cap, the CargoGlide allows you to get maximum use out of your truck bed!

- Full-length real plywood deck
- Non-skid surface helps keep contents in place
- Easy access to all items in your truck's bed
- Steel frame
- Powder coated finish
- Limited five year warranty

BEDRUG[®]

This is the most innovative and unique truck bed liner there is. You get the look and comfort of carpet in an ultra-tough 100% polypropylene (essentially plastic) product. That means not only will it protect your truck bed from impact dings and damage, it will stand up to the most harsh conditions you can throw at it: from gravel to battery acid, while still protecting your precious cargo and your knees!

- Available in full drop-in liner or BedRug Mat (floor only)
- · Bleach, oil, and even battery acid washes off
- Comfortable knee-friendly 3/4" cushioned floor
- Anti-skid surface prevents cargo from shifting
- Easily cleaned with just water
- Limited lifetime warranty

ACCESSORIES

TOPPERELIFT

The TopperEZLift uses electric actuators to lift your cap by as much as 17.5 inches allowing you to load taller items while still keeping them protected. Add the optional tent package for a quick and easy camping solution.

- All electric 12 volt system
- Self-locking actuators
- Raises 17.5 inches in under 30 seconds
- Simply DIY installation
- System is capable of lifting 900 lbs
- 1 year warranty

Weekender Tent Package color options: Grey and Tan

Heavy-duty, 8" deep drawers provide secure locking storage for the outdoorsman, law enforcement personnel or for commercial use. The drawers extend to the length of the bed providing extended storage space. Dividers, tie-downs and lighting are available as additional options. The 5/8" MDO top surface will support up to 2,000 lbs. for additional storage on top of the TruckVault®.

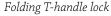
- · Comes standard with two drawers, and folding t-handle lock
- · No-drill turn buckle installation
- \cdot 5/8" medium density overlay (MDO) top surface will support up to 2,000 lbs. on top of TruckVault®
- · Exterior finish: dark gray polypropylene, matches A.R.E. cap or cover carpeted interior option
- · Interior finish: drop-in ¼" rubber mat
- · Limited lifetime warranty see your local retailer or www.truckvault.com for complete warranty information
- · Approximate width: 39–48" based on bed width
- · Approximate length: 46–94"+ based on bed length
- · Approximate height: 10.5–12.5" based on truck model
- · Standard drawer depth: 8"
- · Each drawer holds up to 250 lbs.













No-drill turn buckle installation



Drop-in rubber mat drawer interior

NISSAN





P.O. Box 1100 | Massillon, Ohio 44648 1.800.649.4ARE | email: contact@4are.com www.facebook.com/aretruckcaps | www.4are.com | @areaccessories





















